

More Products, Please click

Q www.upshine.com



Up-shine Lighting Co.,Limited

地址:广东省深圳市宝安区福永街道福园—路鼎丰高新产业园 2 栋 2nd building Dingfeng High-Tech Zone, Fuyuan 1st road, Fuyong Sub-district, Bao'an, Shenzhen China

Tel: +86-755-29197332 Fax: +86-755-29197301 E-mail: info@upshine.com Web: www.upshine.com Zip code: 518103









COMPANY PROFILE



Founded in 2007, as a leading LED indoor lighting manufacturer, Upshine has built a good reputation at home and abroad with top quality products, advanced lighting solution and cheerful after-sales service.

Up-shine devotes itself in researching, developing and manufacturing a full range of lighting products with most cost-effective solution. We've committed to improving ourselves paying more attention to customer demand, focusing on making people's life more safe and comfortable, enabling them to enjoy new technology and efficient use of resources.

Covers an area of 15000 square meters, equipped with over 500 front-line employees and 56 qualified engineers, Up-shine is growing up very fast as a medium sized enterprise. 36 outstanding staff serve quality department, forming a high level quality system, which provides us a favorable pullulating environment.

With clear marketing orientation, sustained technical innovation and internationally -updated management philosophy, Upshine must be a great choice as your reliable long-term partner, you can count on us to provide all possible lighting service.

Office







Workshop







Testing instrument & Production equipment







COMPANY CULTURE

- Honesty Culture: Honesty is the foundation of all, being the first rule of every action!
- Customer Culture: Nothing is important, but you!
- Innovation Culture: Lighting the world through innovation!
- Service Culture: Always here for you!
- Responsibility Culture: Keep the world green, reduce power plant emissions, go LED today!

111 ?

2.4G&Wifi Intelligent Control





2.4G Remote controller



2.4G Wireless wall touch switch



WIFI Box (Mobile App)



















Creating fantastic atmosphere by flexible CCT changing between warm white, natural white and day light, the color changing items are controlled by remote controller, wall touch switch or smart phone APP.



8%~100% **Dimmable**





Dimmable from 8~100% brightness with timing and night lamp function, diversified scene setting, creating a humanized smart control system.

LED Light for 2.4G & Wifi Intelligent Control



Model: UP-CL59

Voltage: AC200-240V

Power: 7W / 10W / 13W / 18W / 25W / 35W / 45W

CCT: 3000K~5700K Beam angle: 90° Lumen: 80lm/W

Cut out: Ø60-70mm, Ø70-75mm, Ø90-100mm, Ø120-130mm, Ø140-150mm, Ø160-170mm,

Ø200-210mm, Ø230-260mm



Model: UP-CL22

Voltage: AC200-240V Power: 10W / 13W CCT: 3000K~5700K Beam angle: 90° Lumen: 80lm/W

Cut out: Ø70-75mm, Ø90-95mm



Model: UP-AL02

Voltage: AC200-240V Power: 15W / 25W CCT: 3000K~5700K Beam angle: 120° Lumen: 80lm/W

Product size: Ø275x100mm, Ø350x110mm



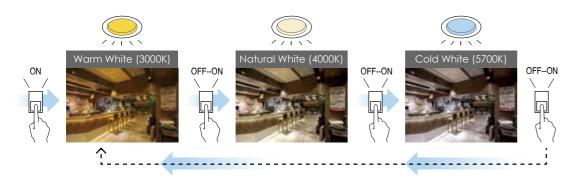
Model: UP-PL-G2

Voltage: AC200-240V Power: 18W / 36W CCT: 3000K~5700K Beam angle: 120° Lumen: 80lm/W

Product size: 300x300mm, 300x600mm, 600x600mm



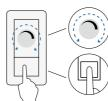
P Wall Switch Function



Three colors in one LED lamp

Advantages:

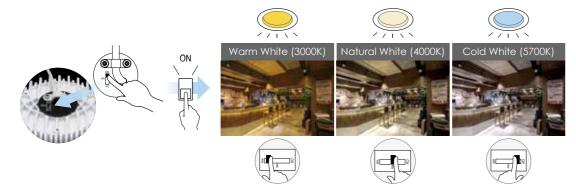
- Color changing: from 3000K to 4000K to 5700K.
- Dimmable: compatible with most triac dimmers.
- Memory: remember the color you have chosen.
- Reset: easy come back to the initial color.



Dimming range: 8%~100%

Color changing: 3000K to 4000K to 5700K

P3 Slide Switch Function



Three colors in one LED lamp

Advantages:

- Dial switch, one light has three colour optional, easy choose colour by button on the back of light fitting.
- Color changing: from 3000K to 4000K to 5700K.
- Dimmable: compatible with most triac dimmers.
- Memory: remember the color you have chosen.
- Reset: easy come back to the initial color.

LED Light for Wall Switch & Slide Switch function



Model: UP-CL59-P / UP-CL59-P3

Switch mode: Wall switch / Slide switch

Voltage: AC200-240V

Power: 10W / 13W / 18W / 25W / 35W

CCT: 3000K, 4000K, 5700K

Beam angle: 90° Lumen: 80lm/W

Cut out: Ø90-100mm, Ø120-130mm,Ø140-150mm,

Ø160-170mm, Ø200-210mm





Model: UP-AL08-12-P / AL08-12-P3

Switch mode: Wall switch / Slide switch

Voltage: AC200-240V Power: 18W / 25W

CCT: 3000K, 4000K, 5700K

Beam angle: 120° Lumen: 80lm/W

Product size: Ø300x40mm





Model: UP-PL-G2-P / UP-PL-G2-P3

Switch mode: Wall switch / Slide switch

Voltage: AC200-240V Power: 36W / 45W

CCT: 3000K, 4000K, 5700K

Beam angle: 120° Lumen: 80lm/W

Product size: 600x600mm






External Emergency Function









External Emergency driver for Europe

- Emergency power: 4W / 10W
- Voltage: AC200-240V
- Duration: 3hrs
- Charging time: 24hrs

Led Light for Emergency function







(Apply to SMD / COB downlights, panel lights, ceiling lights)

External Emergency driver for North America

- Emergency power: 4W / 10W / 25W
- Voltage: AC120-277V
- Duration: 3hrs
- Charging time: 24hrs

Led Light for Emergency function

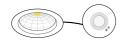






(Apply to SMD / COB downlights, panel lights)

External Sensor Function







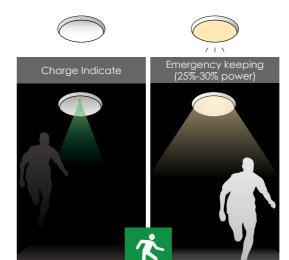
External Sensor Box

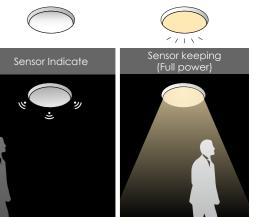
- Voltage: AC200-240V
- Induction distance: 5m-7m
- Induction time delay: 5s~30min

Led Light for Sensor function



Built-in Emergency & Sensor Function





Emergency Function

- Emergency power: 4WEmergency time: 3hrs
- Charging time: 24hrs

Sensor Function

- Induction distance: 5m-7m
- Induction time delay: 30s

LED Light for Built-in Emergency & Sensor function



Model: UP-AL08-M

Voltage: AC200-240V

Power: 12W / 18W / 25W / 30W CCT: 3000K, 4000K, 5000K, 5700K

Beam angle: 120° Lumen: 85lm/W

Product size: Ø200x48mm, Ø250x48mm, Ø300x48mm



Model: UP-AL06-BO / UP-AL08-BT

Voltage: AC220-240V

Power: 9W / 18W / 25W / 36W / 50W CCT: 3000K, 4000K, 5000K, 5700K

Beam angle: 120° Lumen: 85lm/W

Product size: 624x120x108mm, 1232x120x108mm,

1535x120x108mm

\\\ NOTE ////\		